2246 NW LOVEJOY ST

SECOND GENERATION CAFÉ SPACE AVAILABLE!

GOOD COFFEE . NO BACKTAEK

ADDRESS 2246 NW Lovejoy St | Portland, OR 97210

AVAILABLE SPACE 843 SF

RENTAL RATE


Please call for details

TRAFFIC COUNTS NW 23rd Ave - 11,158 ADT ('22) NW Lovejoy St - 7,259 ADT ('22)

HIGHLIGHTS


- Second generation café space with grease interceptor and plumbing that can be reutilized.
- Located just steps away from NW 23rd Avenue and directly across from Legacy Good Samaritan Hospital.
- Franklin Ide features 92 market rate apartment units above ground floor retail.
- Available now!

Walk Score 97 96 864




Ashley Heichelbech 503.490.7212 | ashley@cra-nw.com Kathleen Healy 503.880.3033 | kathleen@cra-nw.com 503.274.0211 www.cra-nw.com

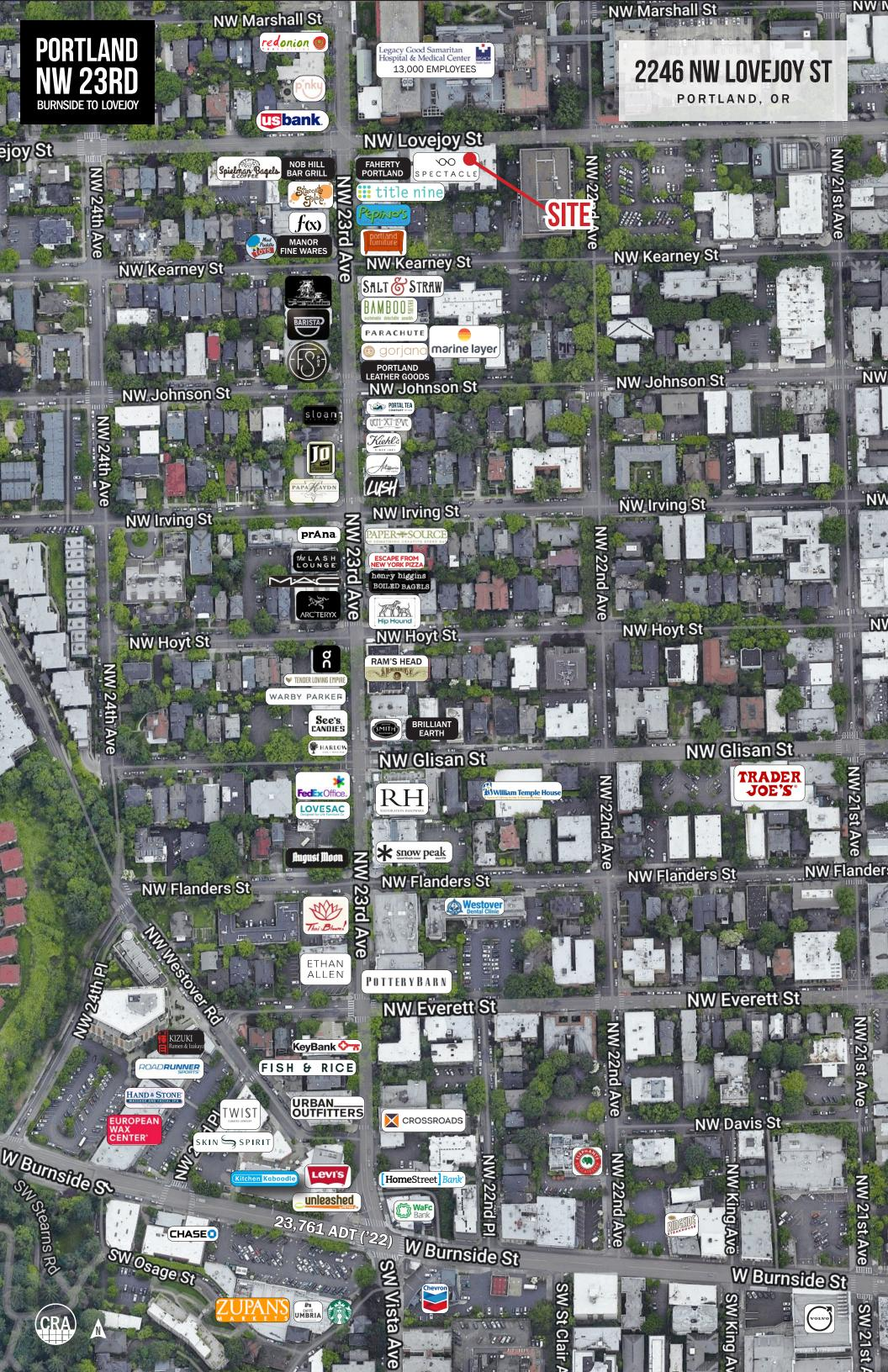
EXTERIOR & INTERIOR IMAGES

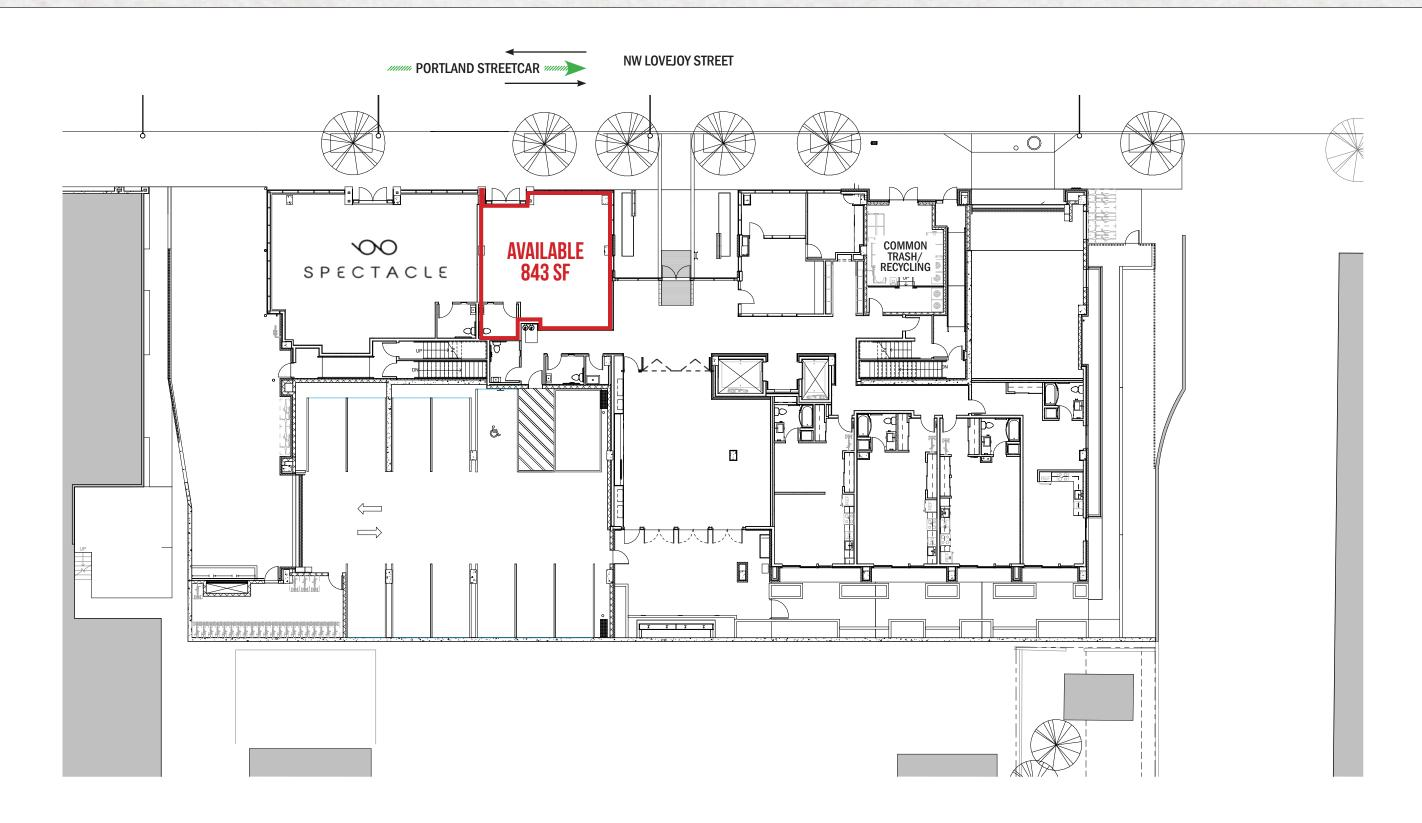












2246 NW LOVEJOY ST PORTLAND, OR



DEMOGRAPHIC SUMMARY

2246 NW LOVEJOY ST

PORTLAND, OR

Source: Regis – SitesUSA (2024)	1 MILE	3 MILE	5 MILE
Estimated Population 2023	36,923	78,806	155,982
Estimated Households	25,071	49,081	87,687
Average HH Income	\$135,415	\$118,531	\$133,468
Median Home Value	\$645,392	\$606,443	\$619,585
Daytime Demographics 16+	54,854	176,174	247,264
Some College or Higher	90.8%	86.4%	87.6%



\$645,392 Median Home Value

NE Columbia Blvd Ave N Willamette Blvd BYP 30B BYP 30B 3 mi Radius NE (99W) ver 15th ZE Ave 33rd NE Ainsworth St AVE Willemette River 5 N Albina Ave N Lagoor NE Killingsworth St N WWiams 2 mi Radius NF Alb (99E) NE Prescott S NW St NW Front At 1 mi Radius 30 NE Fremont St P NE 24th Ave NE Knott St (99W) Broadway PRO N^{NI}Cornell Rd 5 Philip (99W) Sandy Blvd NE Glisan St W Burnside St 405 rnside St W E Burnside St 5 E Stark St West en-Sylvan SE Morrison St Portland 9E SE Hawthorne Blvd to Pkun Rd 405 (26) 26 SEDivision 3 8 SW 26 SE 26th Ave 5 99E (10)

Summary Profile

2010-2020 Census, 2023 Estimates with 2028 Projections Calculated using Weighted Block Centroid from Block Groups



Lat/Lon: 45.5297/-122.6978

2246 NW Lovejoy St	1 mi	2 mi	3 mi
Portland, OR 97210	radius	radius	radius
Population			
2023 Estimated Population	36,923	78,806	155,982
2028 Projected Population	35,816	78,901	155,362
2020 Census Population	35,285	74,773	151,753
2010 Census Population	27,261	57,484	120,770
Projected Annual Growth 2023 to 2028	-0.6%	-	-
Historical Annual Growth 2010 to 2023	2.7%	2.9%	2.2%
2023 Median Age	38.4	38.5	38.2
Households			
2023 Estimated Households	25,071	49,081	87,687
2028 Projected Households	25,376	51,243	90,948
2020 Census Households	22,865	44,543	81,573
2010 Census Households	17,440	33,080	63,141
Projected Annual Growth 2023 to 2028	0.2%	0.9%	0.7%
Historical Annual Growth 2010 to 2023	3.4%	3.7%	3.0%
Race and Ethnicity			
2023 Estimated White	78.1%	73.4%	74.2%
2023 Estimated Black or African American	3.6%	5.7%	6.9%
2023 Estimated Asian or Pacific Islander	8.4%	9.0%	7.5%
2023 Estimated American Indian or Native Alaskan	0.6%	0.8%	0.8%
2023 Estimated Other Races	9.3%	11.0%	10.7%
2023 Estimated Hispanic	9.5%	12.0%	10.6%
Income			
2023 Estimated Average Household Income	\$135,415	\$118,531	\$133,468
2023 Estimated Median Household Income	\$99,492	\$92,509	\$99,633
2023 Estimated Per Capita Income	\$92,319	\$74,676	\$75,573
Education (Age 25+)			
2023 Estimated Elementary (Grade Level 0 to 8)	0.7%	1.5%	1.2%
2023 Estimated Some High School (Grade Level 9 to 11)	0.8%	2.1%	1.8%
2023 Estimated High School Graduate	7.8%	9.9%	9.5%
2023 Estimated Some College	13.4%	15.8%	15.4%
2023 Estimated Associates Degree Only	4.8%	4.6%	4.7%
2023 Estimated Bachelors Degree Only	40.2%	37.0%	38.8%
2023 Estimated Graduate Degree	32.4%	29.0%	28.6%
Business			
2023 Estimated Total Businesses	5,005	12,835	20,139
2023 Estimated Total Employees	44,990	151,759	204,931
2023 Estimated Employee Population per Business	9.0	11.8	10.2
2023 Estimated Residential Population per Business	7.4	6.1	7.7

©2024, Sites USA, Chandler, Arizona, 480-491-1112 Demographic Source: Applied Geographic Solutions 11/2023, TIGER Geography - RS1

This report was produced using data from private and government sources deemed to be reliable. The information herein is provided without representation or warranty.

For more information, please contact:

ASHLEY HEICHELBECH 503.490.7212 | ashley@cra-nw.com KATHLEEN HEALY 503.880.3033 | kathleen@cra-nw.com

KNOWLEDGE

RELATIONSHIPS

EXPERIENCE



♀ 15350 SW Sequoia Parkway, Suite 198 • Portland, Oregon 97224
www.cra-nw.com
夕 503.274.0211

The information herein has been obtained from sources we deem reliable. We do not, however, guarantee its accuracy. All information should be verified prior to purchase/leasing. View the Real Estate Agency Pamphlet by visiting our website, <u>www.cra-nw.com/home/agency-disclosure.html</u>. CRA PRINTS WITH 30% POST-CONSUMER, RECYCLED-CONTENT MATERIAL.